
TRACKS & PROJECTOR



TRAM 25W & 35W LED DIMMABLE TRACK SPOT, 4000K

This high quality contemporary look LED track spot is specifically designed to replace traditional metal halide fittings. Without buzzing or humming often associated with MH and with the added feature of being manually dimmable these fittings are particularly suited to retail applications and will make substantial energy and maintenance cost savings.



Applications:

- Museum displays
- Bedrooms
- Shop window and Gondola displays
- Restaurants
- Hotels & pubs
- Showrooms
- Entertainment venues
- Hairdressers & salons

Construction:

Powder coated aluminium housing Polycarbonate lens, silver reflector and cover Polycarbonate Mechanical/Electrical track adapter FR-4 laminate PCB

Benefits: Features:

•	Contemporary design die-cast aluminium main body with	 Modern looking attractive aesthetic 	
	integrated heat sink fins	Quality feel and finish	
		 Provides excellent heat dissipation for the LED's for longer li 	
•	Compatible with Robus and many other single circuit tracks	This stylish spot can run alongside other manufacturers fittir	
		Fitting can quick and easily moved to another track position	
•	Adjustable head with large horizontal and vertical rotation	The fitting can be aimed at specific areas or display items	
		 The items to be illuminated aren't required to be immediatel 	
		below the fitting	
		 Direction of light can quickly and easily be changed to 	
		accommodate change of display position	
•	High quality CREE COB LED	 High lumen output with little depreciation over time 	
		 Stable colour temperature without colour shift 	
		 Low power consumption 	
		High efficacy	
		Long rated LED life	
•	Manually dimmable driver down to 10% via potentiometer mounted on fitting	Light output can be reduced where a softer ambience is need	
•	Solid state technology	Rugged with long life	
		No heat filaments or electrodes to prematurely fail through	
		vibration & hot to cold temperature variations	
•	Timeclock, microwave, PIR and/or photocell switchable	 Provides energy savings when lighting not required e.g. shop 	
		window after midnight	
		 Instant on/off to illuminate exhibit items when people detected 	
•	Neutral white colour temperature of 4,000 Kelvin with high	 Combination of neutral CCT and high CRI provide a clear 	
	CRI of 80	discerning quality of light	
•	No ultra-violet or infra-red emitted in the light beam	 Will not fade or damage sensitive display materials 	
•	Wide operating temperature range	Ideal where displays are kept at low temperature to avoid	
		materials drying out	

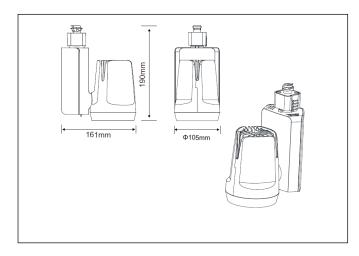


TRACKS & PROJECTOR



TRAM 25W & 35W LED DIMMABLE TRACK SPOT, 4000K

Product Codes:	White:	RTM2540-01	RTM3540-01
	Black:	RTM2540-04	RTM3540-04
Comparable to:		35W metal halide	50W metal halide
Total Power (W):		25.0	34.1
Total Light Output (lm):		2,240	3,060
Efficacy (lm / cctW):		90	90
Rated Life (hrs):		30,000	30,000
Warranty (yrs):		3	3
Illuminance at 1m (lux):		4,930	7,580
Beam Angle (deg):		38	38
CCT (K):		4,000	4,000
CRI (Ra):		80	80
Ingress Protection (IP): Operating Temperature (°C):		20	20
		-20 ≤ Ta ≤ +40	-20 ≤ Ta ≤ +40
Power Factor (PF):		0.95	0.95
Horizontal plane rotation (Deg):		350	350
Vertical plane rotation (Deg):		210	210
Height (mm):		186	190
Length (mm):		146	161
Width (mm):		90	105
Box Qty:		1	1



Accessories:

R1T-XX 1M TRACK, 16A R2T-XX 2M TRACK, 16A R3T-XX 3M TRACK, 16A RC-XX TRACK COUPLER RL-XX TRACK L JOINER RT-XX TRACK T JOINER **RLE-XX** TRACK LIVE END

Note: Replace XX above by 01 for white or 04 for black

Standards & Approvals:

Complies with: EN 55015, EN 61000-3-2, EN 61000-3-3, EN 61547, EN 60598-1, EN 60598-2-1, EN 62031, EN 62493

Cone Illuminance Diagram:

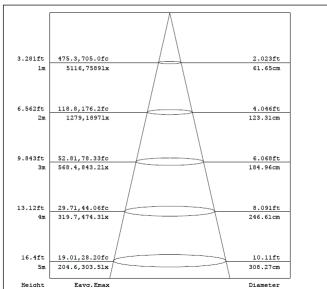


Diagram for RTM3540-xx in 4,000K. Other diagrams available on request

Polar Intensity Diagram:

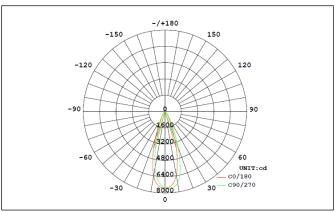


Diagram for RTM3540-xx in 4,000K. Other diagrams available on request

